Oriental motor

BLV Series **R** Type

24 VDC Input 400 W-Compatible

Drivers NEW

24 VDC Input 400 W
Power Supply Cable NEW




Allows for system unification of battery power supply and sensor, etc. to 24 VDC. Contributes to overall space saving and cost reduction of equipment.

Addition of Support for 24 VDC Input 400 W

24 VDC input 400 W-compatible drivers are now available.

| Power Supply Voltage | Motor Output Power | | | |
|-------------------------|--------------------|-------|-------|-------|
| | 60 W | 100 W | 200 W | 400 W |
| 24 VDC | • | • | • | New! |
| 48 VDC | • | • | • | • |



Unified 24 VDC Control and Power Supply

1. Unified 24 VDC

The systems that comprise automated transportation robots, such as battery power supply and sensors, can be unified to 24 VDC.

2. Space Saving/Equipment Weight Reduction

For a 48 VDC system, four 12 VDC batteries are needed, while just two can be used for a 24 VDC system.

This contributes to space saving and weight reduction of the equipment.

3. Cost Reduction

This allows for a reduction in the number of battery power supplies, which helps reduce costs.





Ideal for Driving Automated Transportation Robots

1. Stable Operation from 1 r/min

- Broad speed control range of 1 4000 r/min. Stable operation is possible even at low speeds.
- Acceleration and deceleration time can be set from 1 ms to enable smoother velocity compensation.

2. Acquisition of Current Position

- •The current position can be acquired with enhanced motor feedback information.
- •Improved resolution allows the motor to stop at the target position.

3. Wider Range of Operating Voltages

A wider range of operating voltage supports real world battery use.



Product Line

Product Name

BLVD-KBRD

♦ 24 VDC 400 W Power Supply Cable

Product Name

LC02D06B

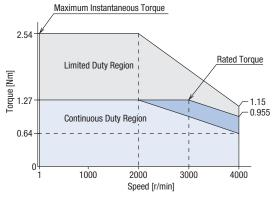
Specifications

| Rated Output Power | | 400 W | |
|------------------------------|------------------------------|----------------|--|
| | Rated Voltage | 24 VDC | |
| Power Supply | Permissible Voltage Range | | |
| Input | Rated Input Current | 20 A | |
| | Max. Input Current | 31 A | |
| Rated Torque | | 1.27 Nm | |
| Maximum Instantaneous Torque | | 2.54 Nm | |
| Rated Speed | | 3000 r/min | |
| Speed Control Range | | 1 - 4000 r/min | |

Modbus (RTU)

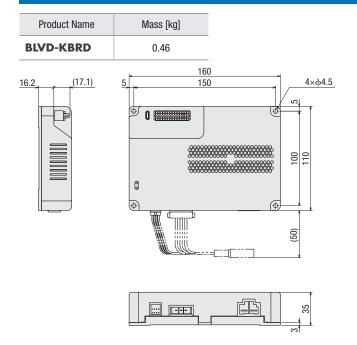


●Speed – Torque Characteristics

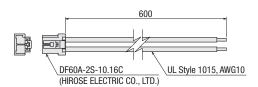


It is the region with a time rating of 30 minutes. Operation for more than 30 minutes may be possible depending on the ambient temperature and heat radiation conditions.

Dimensions (Unit = mm)



Product Name



Oriental motor

Specifications are subject to change without notice. This catalogue was published in April 2024.



| EN | UK | DE |
|----|----|----|
| IT | FR | ES |

Customer Service Center (German & English)
Free Hotline 00800–22 55 66 22 - info@orientalmotor.de

These products are manufactured at plants certified with the international standards ISO 9001 (for quality assurance) and ISO 14001 (for systems of environmental management).